
ROSCOMMON EQUIPMENT CENTER

Project Number 65

July 2003



Wildfire Transport Units

National Association of State Foresters in Cooperation with Michigan's Forest Fire Experiment Station

REC Project No. 65

Wildfire Transport Units

Table of Contents

Disclaimer	2
<u>Introduction</u>	3
Section 1: Rollback/Tilt-Type Bed by Payload	
10, 900 (NJ 1) 12,700 (MO 1) 12,700 (MO 2) 14,000 (MO 1) 14,000 (MO 3) 15,000 (DE 1) 16,000 (MO 1) 17,000 (MO 1) 20,000 (WV 1) 23,000 (MD 1) 30,000 (MI 1) Blank Form	
Section 2: Trailer with Tilt Top by Payload	
27,000 (WI 2)	2
Section 3: Trailer with Hydraulic Assist Ramps by Payload	
Unlisted (MO 1)Blank Form	
Section 4: Trailer with Manual Ramps by Payload	
15,000 (FS 1)	2
24,000 (MO 3) 24,000 (MO 4) 30,300 (OH 1) 50,000 (ID 1)	8 10

70,000 (ID 1) Blank Form	. 12 . 13
Section 5: Trailer with Detachable or Drop Down Gooseneck by Payload	
30,000 (MI 1)	2
Section 6: Fixed Bed Truck with Manual Ramps by Payload	
13,400 (NJ 1) 17,000 (TN 1) 25,300 (NJ 1) Blank Form	3 4
Section 7: Fixed Bed Truck with Hydraulic Assist Ramps by Payload	
39,000 (OH 1)	2

Roscommon Equipment Center c/o Forest Fire Experiment Station 1337 East Robinson Lake Road P.O. Box 68 Roscommon, Michigan 48653

Telephone: (989) 275-5211

Fax: (989) 275-8249

Email: info@RoscommonEquipmentCenter.com Web Site: www.RoscommonEquipmentCenter.com

Disclaimer

This report has been developed for the guidance of member States, Provinces, Federal Agencies and their cooperators. The National Association of State Foresters and the State of Michigan assume no responsibility for the interpretation or use of this information.

The use of trade, firm or corporation names is for the information and convenience of the user. Such use does not constitute an official evaluation, conclusion, recommendation, endorsement or approval of any product or service to the exclusion of others, which may be suitable.

Introduction

This report contains information on various types of units used by agencies to transport wildfire fighting equipment. The information is presented in an effort to assist those looking for safe and efficient methods to transport equipment. The data in this report is as submitted by the individual agencies and the accuracy of this information has not been verified by REC.

This publication is divided into sections that cover each specific type of equipment. Within each section, the hauling units are ordered by increasing payload.

This report is intended to be continually updated as more agencies contribute information on their units. To add you agency's unit, just print out the appropriate form and mail it to Roscommon Equipment Center, P.O. Box 68, Roscommon, MI 48653-0068, along with digital photos on a floppy disk or cd. Click on the link to go to the appropriate form:

Rollback/Tilt-Type Bed

Trailer with Tilt Top

Trailer with Hydraulic Assist Ramps

Trailer with Manual Ramps

Trailer with Detachable or Drop Down Gooseneck

Fixed Bed Truck with Manual Ramps

Fixed Bed Truck with Hydraulic Assist Ramps

Photograph Tips for Transport Units

If you have hauling equipment that does not fit into any of the categories listed, email information on the vehicle to info@roscommonequipmentcenter.com for possible incorporation in this report.

As this report is expected to be continually updated, hard copies will only be distributed upon request and may not contain the most up-to-date information.

Section 1 Rollback/Tilt-Type Bed by Payload

Rollback/Tilt-Type Bed New Jersey Forest Fire Service 10,900 (NJ 1)





Agency Information: New Jersey Forest Fire Service

501 East State, P.O. Box 404

Trenton, NJ 08625

Telephone: (609) 292-2977 Contact Person: Jim Petrini

	Chassis		Bed
Make:	GMC	Make:	Vulcan
Model:	C7500	Model:	20 Series
Year:	2002	Year:	1997
Drive:	4x2	Bed Surface:	Wood

Dimensions		Weigh	Weight Ratings		icle Weights
Cab to Axle:	187 in.	GVWR:	33,000 lbs.	EVW:	22,280 lbs.
Cab to End of Bed:	320 in.	FAWR:	10,000 lbs.	Front Axle:	8,640 lbs.
Wheelbase:	262 in.	RAWR:	23,000 lbs.	Rear Axle:	13,640 lbs.
Ground to Bed:	53 in.	Payload:	10,920 lbs.		
Width of Bed:	102 in.	-			

Equipment Hauled

Dozer w/	o Fire Plow	Dozer w	//Fire Plow	Other Equipment
Manufacturer:	JD/International	Dozer Make:	JD/International	1 ton Dodge and Ford engines.
Model:	JD350C/IH500	Dozer Model:	JD350C/IH500	
Weight:		Plow Make:		
		Plow Model:		
		Weight:		Weight: 10,000-11,000 lbs.

Comments:

Rollback/Tilt-Type Bed **Missouri Conservation Department** 12,700 (MO 1)



Agency Information: Missouri Department of Conservation

P.O. Box 368

Clinton, MO 64735 Telephone: (660) 885-6981 Contact Person: Jerry Routh

	Chassis	Ве	ed
Make:	GMC	Make:	Jerr-Dan
Model:	7000	Model:	201101
Year:	1985	Year:	1985
Drive:	4x2	Bed Surface:	Wood

Dimensions	Dimensions		Weight Ratings		icle Weights
Cab to Axle:	125 in.	GVWR:	28,000 lbs.	EVW:	15,300 lbs.
Cab to End of Bed:	251 in.	FAWR:	9,000 lbs.	Front Axle:	5,900 lbs.
Wheelbase:	190 in.	RAWR:	19,000 lbs.	Rear Axle:	9,400 lbs.
Ground to Bed:	50 in.	Payload:			
Width of Bed:	95 in.	-			

Equipment Hauled

Dozer w/o Fire Plow		Dozer w	/Fire Plow	Other Equipment
Manufacturer:	John Deere	Dozer Make:	John Deere	
Model:	350D	Dozer Model:	350D	
Weight:	11,500 lbs.	Plow Make:	Seico	
		Plow Model:		
		Weight:	12,140 lbs.	

Comments:

Rollback/Tilt-Type Bed Missouri Conservation Department 12,700 (MO 2)



Agency Information: Missouri Department of Conservation

1014 Thompson Blvd. Sedalia, MO 65301

Telephone: (660) 530-5500 Contact Person: Gary Flockhart

	Chassis	Ве	ed
Make:	GMC	Make:	Jerr-Dan
Model:	7000	Model:	20T10
Year:	1986	Year:	1986
Drive:	4x2	Bed Surface:	Wood

Dimensions		Weight Ratings		Empty Veh	icle Weights
Cab to Axle:	126 in.	GVWR:	28,000 lbs.	EVW:	15,540 lbs.
Cab to End of Bed:	246 in.	FAWR:	9,000 lbs.	Front Axle:	5,920 lbs.
Wheelbase:	192 in.	RAWR:	19,000 lbs.	Rear Axle:	9,620 lbs.
Ground to Bed:	50 in.	Payload:			
Width of Bed:	96 in.	_			

Equipment Hauled

Dozer w/o Fire Plow	Dozer w/Fire Plow		Other Equipment
Manufacturer:	Dozer Make:	John Deere	
Model:	Dozer Model:	350	
Weight:	Plow Make:	Seico	
	Plow Model:		
	Weight:	12,120 lbs.	

Comments: REC Project No. 65

Rollback/Tilt-Type Bed Missouri Conservation Department 14,000 (MO 1)





Agency Information: Missouri Conservation Department

107 Magazine Lane Poplar Bluff, MO

Telephone: (573) 840-9788 Contact Person: Mark Pelton

	Chassis			Bed
Make:	Chevrolet	M	ake:	Amerequip Corp.
Model:	70	M	odel:	96 19-2
Year:	1987	Ye	ear:	
Drive:	4x2	Be	ed Surface:	Wood

Dimensions		Weight Ratings		Empty Vehicle Weights	
Cab to Axle:	125 in.	GVWR:	28,040 lbs.	EVW:	14,300 lbs.
Cab to End of Bed:	247 in.	FAWR:	9,000 lbs.	Front Axle:	
Wheelbase:	189 in.	RAWR:	19,040 lbs.	Rear Axle:	
Ground to Bed:	47 in.	Payload:			
Width of Bed:	96 in.	-			

Equipment Hauled

Dozer w/c	Fire Plow	Dozer w/Fire Plow	Other Equipment
Manufacturer:	John Deere	Dozer Make:	
Model:	350C	Dozer Model:	
Weight:	10,600 lbs.	Plow Make:	
		Plow Model:	
		Weight:	Weight:

Comments: This unit meets our needs currently. Only if we go to a larger dozer, this unit's capacity will not be large enough. Maneuverability of a truck-trailer combination would be of concern for our use. Would be a benefit being able to use truck for other needs when not hooked to trailer.

Rollback/Tilt-Type Bed Missouri Conservation Department 14,000 (MO 2)



Agency Information: Missouri Department of Conservation

2350 South Jefferson Street Lebanon, MO 65536 Telephone: (417) 532-7612 Contact Person: Steven LaVal

	Chassis	В	ed
Make:	Chevy	Make:	Jerr-Dan
Model:	C70	Model:	18510
Year:	1983	Year:	1983
Drive:	4x2	Bed Surface:	Wood

Dimensions		Weight Ratings		Empty Vehicle Weights	
Cab to Axle:	123 in.	GVWR:	28,000 lbs.	EVW:	13,890 lbs.
Cab to End of Bed:	220 in.	FAWR:	9,000 lbs.	Front Axle:	5,710 lbs.
Wheelbase:	189 in.	RAWR:	19,000 lbs.	Rear Axle:	8,180 lbs.
Ground to Bed:	48 in.	Payload:	14,110 lbs.		
Width of Bed:	95 in.	_			

Equipment Hauled

Dozer w/o Fire Plow	Dozer w/Fire Plow		Other Equipment
Manufacturer:	Dozer Make:	John Deere	
Model:	Dozer Model:	350D	
Weight:	Plow Make:	Fesco	
	Plow Model:		
	Weight:	12,250 lbs.	

Comments:

Rollback/Tilt-Type Bed Missouri Conservation Department 14,000 (MO 3)





Agency Information: Missouri Department of Conservation

Highway E & Y Rolla, MO 65550

Telephone: (573) 368-2225

	Chassis	В	ed
Make:	GMC	Make:	Jerr-Dan
Model:	C-6500	Model:	
Year:	1997	Year:	1997
Drive:	4x2	Bed Surface:	Steel/Wood

Dimensions		Weight Ratings		Empty Vehicle Weights	
Cab to Axle:	120 in.	GVWR:	30,000 lbs.	EVW:	16,380 lbs.
Cab to End of Bed:	240 in.	FAWR:	11,000 lbs.	Front Axle:	6,160 lbs.
Wheelbase:	198 in.	RAWR:	21,000 lbs.	Rear Axle:	10,220 lbs.
Ground to Bed:	50.5 in.	Payload:	14,000 lbs.		
Width of Bed:	96 in.	-			

Equipment Hauled

Dozer w/c	Fire Plow	Dozer w/Fire Plow	Other Equipment
Manufacturer:	John Deere	Dozer Make:	
Model:	400G	Dozer Model:	
Weight:	12,000 lbs.	Plow Make:	
		Plow Model:	
		Weight:	

Comments: Both truck and dozer are very user friendly. Easy to turn around in tight woods trails on fires.

Rollback/Tilt-Type Bed Delaware Department of Agriculture Forest Service 15,000 (DE 1)





Agency Information: Delaware Department of Agriculture Forest Service

18074 Redden Forest Drive Georgetown, DE 19947 Telephone: (302) 856-2893

Contact Person: Gerald L. Webb, Jr.

	Chassis		Bed
Make:	Chevrolet	Make:	Jerr Dan
Model:	Kodiak	Model:	Super
Year:	1995	Year:	1995
Drive:	4x2	Bed Surface	e: Steel w/Wood

Dimensions		Weight Ratings		Empty Vehicle Weights	
Cab to Axle:	190 in.	GVWR:	35,000 lbs.	EVW:	20,880 lbs.
Cab to End of Bed:	320 in.	FAWR:	12,000 lbs.	Front Axle:	8,420 lbs.
Wheelbase:	261 in.	RAWR:	23,000 lbs.	Rear Axle:	12,380 lbs.
Ground to Bed:	152 in.	Payload:	53,000 lbs.		
Width of Bed:	96 in.				

Equipment Hauled

Dozer w/o Fire Plow		Dozer w	/Fire Plow	Other Equipment
Manufacturer:	John Deere	Dozer Make:	John Deere	Rakes, shovels, chainsaw, fuel,
Model:	400G	Dozer Model:	400G	chains, hyd. hoses, tools.
Weight:	17,500 lbs.	Plow Make:		_
		Plow Model:	Fesco	
		Weight:	18,000 lbs.	Weight:

Comments: 1) This unit serves its purpose very well for transporting fire plow unit safely. 2) If it were to be used in other than flat terrain like we have here in Delaware, would recommend transporter needs to sit closer to ground (small tire radius, tilt body chassis, etc., lower).

Rollback/Tilt-Type Bed Missouri Conservation Department 16,000 (MO 1)





Agency Information: Missouri Department of Conservation

P.O. Box 679

Marble Hill, MO 63764 Telephone: (573) 238-2321 Contact Person: Darrell Smith

	Chassis	Bed
Make:	GMC	Make: Danco
Model:	Top Kick	Model:
Year:	1995	Year: 1994/95
Drive:	4x2	Bed Surface: Wood

Dimensions		Weight Ratings		Empty Vehicle Weights	
Cab to Axle:	125 in.	GVWR:	32,000 lbs.	EVW:	16,100 lbs.
Cab to End of Bed:	243 in.	FAWR:	11,000 lbs.	Front Axle:	6,230 lbs.
Wheelbase:	209 in.	RAWR:	21,000 lbs.	Rear Axle:	9.870 lbs.
Ground to Bed:	53 in.	Payload:			
Width of Bed:	96 in.	_			

Equipment Hauled

Dozer w/o Fire Plow		Dozer w/Fire Plow	Other Equipment
Manufacturer:	John Deere	Dozer Make:	
Model:	350	Dozer Model:	
Weight:	11,200 lbs.	Plow Make:	
		Plow Model:	
		Weight:	

Comments:

Rollback/Tilt-Type Bed Missouri Conservation Department 17,000 (MO 1)



Agency Information: Missouri Department of Conservation 2350 South Jefferson Street

2350 South Jefferson Street Lebanon, MO 65536 Telephone: (417) 532-7612

Contact Person: Steven LaVal

	Chassis	Bed	I
Make:	Ford	Make:	Danco Prod
Model:	F700	Model:	
Year:	1995	Year:	1995
Drive:	4x2	Bed Surface:	Wood

Dimensions		Weight Ratings		Empty Vehicle Weights	
Cab to Axle:	127 in.	GVWR:	33,000 lbs.	EVW:	16,150 lbs.
Cab to End of Bed:	245 in.	FAWR:	12,000 lbs.	Front Axle:	6,600 lbs.
Wheelbase:	198 in.	RAWR:	21,000 lbs.	Rear Axle:	9,550 lbs.
Ground to Bed:	51 in.	Payload:	17,000 lbs.		
Width of Bed:	96 in.				

Equipment Hauled

Dozer w/o Fire Plow	Dozer w	/Fire Plow	Other Equipment
Manufacturer:	Dozer Make:	John Deere	
Model:	Dozer Model:	350C	
Weight:	Plow Make:	Fesco	
	Plow Model:		
	Weight:	12,250 lbs.	

Comments:

Rollback/Tilt-Type Bed West Virginia Department of Forestry 20,000 (WV 1)





Agency Information: West Virginia Department of Forestry

P.O. Box 189 Milton, WV 25541

Telephone: (304) 743-6186 Contact: Steve Upton

Chassis		В	ed
Make:	International	Make:	Jerdan
Model:		Model:	Super 15
Year:	1987	Year:	1987
Drive:	6x2	Bed Surface:	Wood

Dimensions		Weight Ratings		Empty Vehicle Weights	
Cab to Axle:	146 in.	GVWR:	48,860 lbs.	EVW:	14,170 lbs.
Cab to End of Bed:	264 in.	FAWR:	10,860 lbs.	Front Axle:	6,430 lbs.
Wheelbase:	218 in.	RAWR:	38,000 lbs.	Rear Axle:	7,740 lbs.
Ground to Bed:	55 in.	Payload:	20,000 lbs.		
Width of Bed:	92 in.	-			

Equipment Hauled

Dozer w/o Fire Plow		Dozer w	/Fire Plow	Other Equipment
Manufacturer:	John Deere	Dozer Make:	International	Farm tractors, trucks (1/2 to 1-
Model:	350/450	Dozer Model:	500	1/2 ton).
Weight:	17,000 lbs.	Plow Make:	Seico	,
		Plow Model:		
		Weight:		Weight: 8,000-15,000 lbs.

Comments: Perfect for our operation. Used to haul a variety of equipment. Farm tractors, from nursery, disabled vehicles, FEPP. We contract dozers for fire suppression. Will occasionally haul for contractors. The tandem w/rear axle lock is perfect for off road, low traction conditions. Safe, dependable vehicle.

West Virginia does not use trailer/truck rigs.

Rollback/Tilt-Type Bed Maryland DNR Forest Service 23,000 (MD 1)

No photos provided.

Agency Information: Maryland DNR Forest Service

580 Taylor Avenue, E1 Annapolis, MD 21401 Telephone: (410) 260-8503 Contact Person: Monte Mitchell

Chassis			Bed
Make:	Sterling	Make:	Godwin
Model:	L	Model:	8-245RB 4418-4115
Year:	2003	Year:	2003
Drive:	6x4	Bed Surface:	Wood

Dimensions		Weight Ratings		Empty Vehicle Weights	
Cab to Axle:	126 in.	GVWR:	48,780 lbs.	EVW:	25,000 lbs.
Cab to End of Bed:	291 in.	FAWR:	14,780 lbs.	Front Axle:	
Wheelbase:	202 in.	RAWR:	34,000 lbs.	Rear Axle:	
Ground to Bed:	52 in.	Payload:	23,000 lbs.		
Width of Bed:	96 in.	-			

Equipment Hauled

Dozer w/o Fire Plow	Dozer w	//Fire Plow	Other Equipment
Manufacturer:	Dozer Make:	John Deere	
Model:	Dozer Model:	450H LGP	
Weight:	Plow Make:	Fesco	
	Plow Model:		
	Weight:	20,000 lbs.	Weight:

Comments: Overall very satisfied with these units. The tiltbed is easy for operators to load and unload equipment. The truck is very maneuverable in tight areas, although it is somewhat top heavy and at the maximum height for over the road use. Currently we have ten of these units in service on Sterling, GMC, and Freightliner chassis.

Rollback/Tilt-Type Bed Michigan Department of Natural Resources 30,000 (MI 1)





Agency Information: Michigan Department of Natural Resources

1955 I-75 BL

Grayling, MI 49738

Telephone: (989) 348-6371, Ext. 7454 Contact Person: Jack or Joel Money

	Chassis	В	ed
Make:	Peterbilt	Make:	Landoll
Model:	379	Model:	Loadall
Year:	2002	Year:	2002
Drive:	6x4	Bed Surface:	Steel/Wood

Dimensions	Weigh	nt Ratings	Empty Vehicle Weights		
Cab to Axle:	113 in.	GVWR:	52,000 lbs.	EVW:	23,640 lbs.
Cab to End of Bed:	280 in.	FAWR:	12,000 lbs.	Front Axle:	8,580 lbs.
Wheelbase:	204	RAWR:	20,000 lbs.	Rear Axle:	15,160 lbs.
Ground to Bed:	54.5 in.	Payload:	30,000 lbs.		
Width of Bed:	101.5 in.	-			

Equipment Hauled

Dozer w/o Fire Plow	Dozer w	/Fire Plow	Other Equipment
Manufacturer:	Dozer Make:	John Deere	
Model:	Dozer Model:	450H	
Weight:	Plow Make:	FFES	
	Plow Model:	52B	
	Weight:	17,500 lbs.	Weight:

Comments: The Peterbilt chassis work well for hauling tractors; they are plenty of truck for pulling the tractor. The bad thing about the Loadoll bed is that the steel is light weight for the chain and binders that we use. We had to go to the next size smaller chain and binders. You can't see the fenders from the cab unless you install fender light extensions for the cab. The Grayling Unit has two tiltbeds and one semi-tractor with trailer. The two tiltbeds are Unit Numbers Grayling 52 and Grayling 52B and the Semi-Tractor is Unit Number Grayling 54.

Rollback/Tilt-Type Bed

Department	Name:							
			Pho	oto				
Agency Information:							· · · · · · · · · · · · · · · · · · ·	
	-						· · · · · · · · · · · · · · · · · · ·	
	Telephone:							
	Contact Person	on: _						
	Chass	sis			Bed	i		
Make:				Make:				
Model Year:	:			Model: Year:				
Drive:				Bed Surfac	ce:			
Dimens	sions		Weig	ht Ratings		Empty V	ehicle Weights	
Cab to Axle:		in.	GVWR:		lbs.	EVW:		lbs.
Cab to End of Bed: Wheelbase:		in. In.	FAWR: RAWR:		lbs. lbs.	Front Axle: Rear Axle:		lbs. lbs.
Ground to Bed:		in.			lbs.	real raic.		103.
Width of Bed:		in.	-					
		E	quipme	nt Haule	d			
Dozer w/o Fir	e Plow			Fire Plow		Othe	r Equipment	
Manufacturer:			er Make:					
Model: Weight:			er Model: v Make:					
vvoigni.			v Model:					
		Wei	ght:		lbs.	Weight:		
Comments:								
								_
								—
				2 1 2 2 2 2 2 2 2 2 2 2 2 2 2 2 2 2 2 2				
				· · · · · · · · · · · · · · · · · · ·				

Section 2 Trailer with Tilt Top by Payload

Trailer w/Tilt Top Wisconsin Department of Natural Resources 27,000 (WI 2)





Agency Information: Wisconsin Department of Natural Resources

518 West Somo Avenue Tomahawk, WI 54487 Telephone: (715) 453-1250 Contact Person: Mike Lehman

Traile	er Specifications	Towi	Towing Vehicle		
Make:	Wisconsin/Best/Miller	Make:	Various		
Model:	Tilt-Bed	Model:	Type 4 Eng.		
Year:	1980-2001	Year:	1983-2002		
Bed Surface:	Wood				

Dimensions		Weig	ght Ratings	Auxiliary Equipment		
Hitch to Axle:	168 in.	Payload:	23,0000/27,000 lbs.	Winch:	No	
Hitch to End of Bed:	291 in.	No. of Axles:	2	Headache Rack:	No	
Ground to Bed (loaded):	36 in.			Other: Integral	ratchet	
Width of Bed:	104.5 in.			tiedown system.		

Equipment Hauled

Dozer w/o Fire Plow	Dozer w	/Fire Plow	Other Equipment
Manufacturer:	Dozer Make:	John Deere	
Model:	Dozer Model:	450C/D/E/G/H	
Weight:	Plow Make:	Wisconsin	
	Plow Model:		
	Weight:	23,000 lbs.	Weight:

Comments: The Wisconsin DNR has used this style of trailer for over 20 years with great success. The integral tiedown system and tilt bed features make for secure yet fast loading and off loading. Trailers are equipped with guide rails to center the tractor and blade stops are welded to the guide rails to position each dozer style in the correct location for proper weight distribution. "Series 60" size red lights at the rear are tied into the engine's emergency warning light system.

Trailer w/Tilt Top Michigan Department of Natural Resources 50,000 (MI 1)



Agency Information: Michigan Department of Natural Resources

P.O. Box 218

Roscommon, MI 48653 Telephone: (989) 275-4622 Contact Person: Lee Osterland

	Chassis	В	Bed		
Make:	Peterbilt	Make:	Trailboss		
Model:	379	Model:	KR27TBA		
Year:	1996	Year:	1997		
Drive:		Bed Surface:	Wood		

Dimensions		Weigh	t Ratings	Empty Vehicle Weights
Hitch to Axle:	288 in.	GVWR:		EVW:
Hitch to End of Bed:	468 in.	FAWR:		Front Axle:
Wheelbase:		RAWR:		Rear Axle:
Ground to Bed:	36 in.	Payload:	50,000 lbs.	
Width of Bed:	100 in.			

Equipment Hauled

Dozer w/o Fire Plow		Dozer w/Fire Plow	Other Equipment
Manufacturer:	John Deere	Dozer Make:	
Model:	450H	Dozer Model:	
Weight:	18,000 lbs.	Plow Make:	
		Plow Model:	
		Weight:	Weight:

Comments: Overal the satisfaction is good. We had a few problems with the latching mechanism not hooking properly when we initially received the unit, but those problems were resolved and everything works fine now.

The fact the bed tilts is convenient for loading and unloading equipment.

Trailer w/Tilt Top

Departm	ent Nan	ne:						
			Ph	oto				
Agency Informa	tion:							
, igoo,oa								
	Telepho	one:						
		Chassis			Bec	d		
	lake:			Make:				
	/lodel: ′ear:			Model: Year:				
	Prive:			Bed Surfac	e:			
Dir	mensions		Wein	ht Ratings		Fmnty V	ehicle Weights	
Hitch to Axle:		in.	GVWR:	int reatings	lbs.	EVW:	cinoic weights	lbs.
Hitch to End of E	Bed:	in.	FAWR:		lbs.	Front Axle:		lbs.
Wheelbase: Ground to Bed:		ln. in.	RAWR: Payload:		lbs. lbs.	Rear Axle:		lbs.
Width of Bed:		in.	i ayload.		103.			
		E		nt Haule	d			
	o Fire Plow			/Fire Plow		Othe	r Equipment	
Manufacturer: Model:			er Make: er Model:					
Weight:			v Make:					
3 3		Plov	v Model:					
		Wei	ght:		lbs.	Weight:		
Comments:								
_								
	· · · · · · · · · · · · · · · · · · ·							

Section 3

Trailer with Hydraulic Assist Ramps by Payload

Trailer w/Hydraulic Assist Ramps Missouri Department of Conservation Unlisted (MO 1)



Agency Information: Missouri Department of Conservation 812 Progress Drive

812 Progress Drive Farmington, MO 63640 Telephone: (573) 756-6488 Contact Person: Linn Tucker

Traile	er Specifications	Towi	ng Vehicle
Make:	Kimco	Make:	Ford
Model:	5 th Wheel, KT2T20F	Model:	550 4x4
Year:	2000	Year:	2001
Bed Surface:	Wood		
Hitch Type:	5 th Wheel		

Dimensions		Weight Ra	atings	Auxiliary Equipment	
Hitch to Axle:	256 in.	Payload:	N/A	Winch:	Yes
Hitch to End of Bed:	187 in.	No. of Axles:	2 Dual	Headache Rack:	Yes
Wheelbase:	136 in.			Other:	N/A
Ground to Bed (loaded):	36 in.				
Width of Bed:	96 in.				

Equipment Hauled

Dozer w/o Fire Plow		Dozer w/Fire Plow	Other Equipment
Manufacturer:	New Holland	Dozer Make:	
Model:	DC70	Dozer Model:	
Weight:	15,700 lbs.	Plow Make:	
		Plow Model:	
		Weight:	Weight:

Comments: Hydraulic dovetail.

Trailer w/Hydraulic Assist Ramps

Department	Name:						
			Pho	oto			
Agency Information:							
	Telephone:		1				
	Contact Person	on:					
7	Frailer Specific	catio	ons	Towin	ıg V	ehicle	
Make: Model: Year: Bed Surfa Hitch Type				Make: Model: Year:			
Dimens	ions			nt Ratings			ry Equipment
Hitch to Axle: Hitch to End of Bed: Wheelbase: Ground to Bed (load Width of Bed:	ed):	in. in. in. in. in.	Payload: No. of Axles		os.	Winch: Headache Ra Other:	ack:
			Equipme	nt Hauled			
Dozer w/o Fir	e Plow			Fire Plow		Othe	r Equipment
Manufacturer: Do Model: Do Weight: Ibs. Plo		Dozer Make: Dozer Model: Plow Make: Plow Model: Weight: Ibs.		Weight:			
Comments:		ı	-				
 				· · · · · · · · · · · · · · · · · · ·		 	· · · · · · · · · · · · · · · · · · ·
							
							· · · · · · · · · · · · · · · · · · ·

Section 4

Trailer with Manual Ramps by Payload

Trailer w/Manual Ramps USFS Stearns Ranger District 15,000 (FS 1)





Agency Information: USFS Stearns Ranger District

Daniel Boone National Forest 3320 North Highway 27 Whitley City, KY 42653 Telephone: (606) 376-5323 Contact Person: Rick Wilson

Traile	er Specifications	Towi	ng Vehicle
Make:	Cronkhite	Make:	Dodge
Model:	2800 EWA	Model:	Ram 3500
Year:	1998	Year:	2002
Bed Surface:	Wood		
Hitch Type:	Pintle		

Dimensions		Weight Ratings		Auxiliary Equipment	
Hitch to Axle:	180 in.	Payload:	15,000 lbs.	Winch:	No
Hitch to End of Bed:	252 in.	No. of Axles:	2	Headache Rack:	No
Ground to Bed (loaded):	25 in.			Other:	N/A
Width of Bed:	104 in.				

Equipment Hauled

Dozer w/o Fire Plow		Dozer w/Fire Plow	Other Equipment
Manufacturer:	ICC Mfg. Co.	Dozer Make:	
Model:	DL7000	Dozer Model:	
Weight:	10,000 lbs.	Plow Make:	
		Plow Model:	
		Weight:	Weight:

Comments: I like it. It maneuvers real well out on the road and the turning radius is good on it.

Trailer w/Manual Ramps New Jersey Forest Fire Service 20,000 (NJ 1)



Agency Information: New Jersey Forest Fire Service 501 East State Street, P.O. Box 404

Trenton, NJ 08625

Telephone: (604) 292-2977 Contact Person: Jim Petrini

Traile	er Specifications	Towing Vehicle
Make:	HUD	Make:
Model:	10 Ton	Model:
Year:	1979	Year:
Bed Surface:	Wood	
Hitch Type:	Pintle	

Dimensions		Weight Ratings		Auxiliary Equipment	
Hitch to Axle:	156 in.	Payload:	20,000 lbs.	Winch:	No
Hitch to End of Bed:	290 in.	No. of Axles:	3	Headache Rack:	No
Ground to Bed (loaded):	33 in.			Other:	N/A
Width of Bed:	96 in.				

Equipment Hauled

Dozer w/o Fire Plow	Dozer w/Fire Plow		Other Equipment
Manufacturer:	Dozer Make:	John Deere	
Model:	Dozer Model:	350	
Weight:	Plow Make:	Fesco	
	Plow Model:		
	Weight:	11,780 lbs.	Weight:

Comments: Trailer #313.

Trailer w/Manual Ramps New Jersey Forest Fire Service 20,000 (NJ 2)



Agency Information: New Jersey Forest Fire Service

501 East State Street, P.O. Box 404

Trenton, NJ 08625

Telephone: (604) 292-2977 Contact Person: Jim Petrini

Trail	er Specifications	Towi	ng Vehicle
Make:	Eager Beaver	Make:	Ford
Model:	10 HDB	Model:	F-700
Year:	1989	Year:	1983
Bed Surface:			
Hitch Type:	Pintle		

Dimensions		Weight Ratings		Auxiliary Equipment	
Hitch to Axle:	104 in.	Payload:	20,000 lbs.	Winch:	No
Hitch to End of Bed:	136 in.	No. of Axles:	2	Headache Rack:	No
Ground to Bed (loaded):				Other:	N/A
Width of Bed:	96 in.				ļ
					ļ

Equipment Hauled

Dozer w/o Fire Plow		Dozer w/Fire Plow	Other Equipment
Manufacturer:	John Deere	Dozer Make:	
Model:	450	Dozer Model:	
Weight:	17,300 lbs.	Plow Make:	
		Plow Model:	
		Weight:	Weight:

Comments: Trailer #315. REC Project No. 65

Trailer w/Manual Ramps Missouri Department of Conservation 24,000 (MO 1)





Agency Information: Missouri Department of Conservation

Forestry P.O. Box 386 Salem, MO 65560

Telephone: (573) 729-3182 Contact Person: Charlie Younger

Traile	er Specifications	Towi	ng Vehicle
Make:	Kimco	Make:	Ford
Model:	KT12T18E	Model:	F550
Year:	2000	Year:	2000
Bed Surface:	Wood		
Hitch Type:	5 th Wheel		

Dimensions		Weight I	Ratings	Auxiliary Equipmen	t
Hitch to Axle:	228 in.	Payload:	24,000 lbs.	Winch:	Yes
Hitch to End of Bed:	300 in.	No. of Axles:	2	Headache Rack:	No
Ground to Bed (loaded):	37 in.			Other:	N/A
Width of Bed:	94 in.				

Equipment Hauled

Dozer w/o Fire Plow		Dozer w/Fire Plow	Other Equipment
Manufacturer:	John Deere	Dozer Make:	
Model:	450G	Dozer Model:	
Weight:	16,000 lbs.	Plow Make:	
		Plow Model:	
		Weight:	Weight:

Comments: I feel that this unit is one of the smartest moves the Missouri Department of Conservation has made in a long time. The F550 truck with a gooseneck trailer has eliminated the need for two trucks. You have all your tools and dozer in one vehicle. If you pull up to a fire and you don't need the dozer, then you can unhook the trailer and use the truck. While you are out in the field doing work, you can leave the dozer on the trailer and use the truck, then if you need to go to a fire you can rehook and not need to run all over trying to get your equipment together. This is a way to avoid one unit setting around waiting, costing money for dead batteries, bad hoses and belts. It is very bad on a unit to set and not be used. The one drawback that I have is that the dovetail is not hydraulic operated so that you could have more bed space and it would make it easier to load longer equipment, such as tractor and brushhog or

disk. One of the other things that I like about this unit is that your weight is closer to the ground, your center of gravity is lower, making it a lot safer. You can turn around any place you can turn a 2 ton around, also it is safer to load on and off of a gooseneck trailer.

Trailer w/Manual Ramps Missouri Department of Conservation 24,000 (MO 2)

No photo provided.

Agency Information: Missouri Department of Conservation

Box 131

New Madrid, MO 63869 Telephone: (573) 748-5134 Contact Person: Randy Troutwire

Traile	er Specifications	Towing Vehicle
Make:	Contrail	Make:
Model:	C-2400	Model:
Year:	1992	Year:
Bed Surface:	Wood	
Hitch Type:	5 th Wheel	

Dimensions		Weight I	Ratings	Auxiliary Equipment	
Hitch to Axle:	318 in.	Payload:	24,000 lbs.	Winch:	Yes
Hitch to End of Bed:	432 in.	No. of Axles:	2	Headache Rack:	No
Ground to Bed (loaded):	36 in.			Other:	N/A
Width of Bed:	96 in.				

Equipment Hauled

Dozer w/o Fire Plow		Dozer w/Fire Plow		Other Equipment
Manufacturer:	John Deere	Dozer Make:	John Deere	Farm Tractor/Implements
Model:	350D	Dozer Model:	350D	
Weight:		Plow Make:		
		Plow Model:		
		Weight:		Weight: 18,000/6,000 lbs.

Comments: Gooseneck exp. Metal haul rack.

Trailer w/Manual Ramps **Missouri Department of Conservation** 24,000 (MO 3)



Agency Information: Missouri Department of Conservation P.O. Box 368

Clinton, MO 64735

Telephone: (660) 885-6981 Contact Person: Jerry Routh

Traile	er Specifications	Towi	ng Vehicle
Make:	Kimco	Make:	Ford
Model:	KT12T18F	Model:	550
Year:	2000	Year:	2000
Bed Surface:	Wood		
Hitch Type:	5 th Wheel		

Dimensions		Weight I	Ratings	Auxiliary Equipment	
Hitch to Axle:	240 in.	Payload:	24,000 lbs.	Winch:	Yes
Hitch to End of Bed:	366 in.	No. of Axles:	2	Headache Rack:	Yes
Ground to Bed (loaded):	36 in.			Other:	N/A
Width of Bed:	96 in.				

Equipment Hauled

Dozer w/o Fire Plow		Dozer w/Fire Plow	Other Equipment
Manufacturer:	John Deere	Dozer Make:	
Model:	450G	Dozer Model:	
Weight:		Plow Make:	
		Plow Model:	
		Weight:	Weight:

Comments:

Trailer w/Manual Ramps Missouri Department of Conservation 24,000 (MO 4)





Agency Information: Missouri Department of Conservation

P.O. Box 1128 Rolla, MO 65402

Telephone: (573) 368-2225 Contact Person: Douglas Gall

Trailer Specifications		Towing	Vehicle
Make:	Custom	Make:	Chevrolet
Model:	12T	Model:	C70
Year:	1986	Year:	1987
Bed Surface:	Wood		
Hitch Type:	Pintle		

Dimensions		Weight Ratings		Auxiliary Equipment	
Hitch to Axle:	186 in.	Payload:	24,000 lbs.	Winch:	No
Hitch to End of Bed:	330 in.	No. of Axles:	2	Headache Rack:	No
Ground to Bed (loaded):	32 in.			Other:	Lockable
Width of Bed:	96 in.				Chain Box

Equipment Hauled

Dozer w/o Fire Plow		Dozer w	/Fire Plow	Other Equipment	
Manufacturer: Model: Weight:	John Deere 350C 11,000 lbs.	Dozer Make: Dozer Model: Plow Make: Plow Model:	John Deere 350C Seico/MDC	Farm tractors with brushhogs, disks, loaders.	
		Weight:	12,000 lbs.	Weight: 15,000 lbs.	

Comments: I have been using this truck/trailer combo since 1987. In general it has been a pretty good setup. Probably the best point is the low center of gravity on our curvy and hilly roads. Handling is a lot better than with a roll-back high bed. The truck could be a little under powered (6.0 liter engine; gas) for some of our hilly conditions, but we make out. Also one other problem is with traction on hilly gravel roads and a little with braking on wash board gravel hills. In my years with this setup I have always made it out though (a couple of tries a few times). Another item to watch is dips with the dovetail on the trailer (it can hang you up or drag). You also have to watch out on soft ground as the trailer has a bad habit of cutting down. Getting turned around can be a problem at times because of the visibility being poor with

the dump bed on the truck (you need to get out and check what is behind you and how you are progressing, if alone).

Another good point is the ease of loading and unloading and the shortness of time involved when getting to or finishing up a fire. Also loading or unloading on a little bit of a side hill can be accomplished, where with a rollback it can twist and damage the bed.

One area that has been a little bit of a problem from time to time is the size of the tires (9.00 x 14.5, 12 ply). These usually have to be special order as most places don't stock this size.

Trailer w/Manual Ramps Ohio Division of Forestry 30,300 (OH 1)



Agency Information: Ohio Division of Forestry

1855 Fountain Sq. Ct., H-1 Columbus, OH 43224 Telephone: (614) 265-1088 Contact Person: Mike Bowden

Traile	er Specifications	Towi	Towing Vehicle		
Make:	Trail King	Make:	Navistar		
Model:	TK24LP	Model:	4900		
Year:	2001	Year:	2000/2001		
Bed Surface:	Wood				
Hitch Type:	Pintle				

Dimensions		Weight Ratings		Auxiliary Equipment	
Hitch to Axle:	232 in.	Payload:	30,300 lbs.	Winch:	No
Hitch to End of Bed:	283 in.	No. of Axles:	2	Headache Rack:	No
Ground to Bed (loaded):	34.5 in.			Other:	N/A
Width of Bed:	96 in.				

Equipment Hauled

Dozer w/o Fire Plow		Dozer w/Fire Plow	Other Equipment
Manufacturer:	John Deere	Dozer Make:	
Model:	450C/G	Dozer Model:	
Weight:	13,000 to	Plow Make:	
	16,000 lbs.	Plow Model:	
		Weight:	Weight:

Comments: Towing vehicle is a dump truck, single axle.

Trailer w/Manual Ramps Idaho Department of Lands 50,000 (ID 1)

No photos provided.

Agency Information: Idaho Department of Lands

8355 West State Street

Boise, ID 83714

Telephone: (208) 334-3488 Contact Person: Jim or Curt

Trailer Specifications		Towi	ng Vehicle
Make:	Walton	Make:	Ford
Model:	Lowboy	Model:	9000
Year:	1999	Year:	1987
Bed Surface:	Steel/Wood		
Hitch Type:	5 th Wheel		

Dimensions		Weight Ratings		Auxiliary Equipment	
Hitch to Axle:	388 in.	Payload:	50,000 lbs.	Winch:	No
Hitch to End of Bed:	462 in.	No. of Axles:	2	Headache Rack:	Yes
Ground to Bed (loaded):	30 in.			Other: Spring assist o	n ramps.
Width of Bed:	102 in.				·

Equipment Hauled

Dozer w/o Fire Plow	Dozer w/Fire Plow		Other Equipment
Manufacturer:	Dozer Make:	John Deere	410 John Deere Backhoe
Model:	Dozer Model:	550G	
Weight:	Plow Make:	JD	
	Plow Model:		
	Weight:		Weight: 15,000 lbs.

Comments:

Trailer w/Manual Ramps Idaho Department of Lands 70,000 (ID 1)

No photos provided.

Agency Information: Idaho Department of Lands

4053 Cavanaugh Bay Road

Coolin, ID 83821

Telephone: (208) 443-2516 Contact Person: T. J. Frey

Traile	er Specifications	Towir	ng Vehicle
Make:	Eager Beaver	Make:	Freightliner
Model:	35GSL-BR	Model:	_
Year:	1998	Year:	
Bed Surface:	Wood		
Hitch Type:	5 th Wheel		

Dimensions	Weight	Ratings	Auxiliary Equipment	
Hitch to Axle:	Payload:	70,000 lbs.	Winch:	No
Hitch to End of Bed:	No. of Axles:	2	Headache Rack:	Yes
Ground to Bed (loaded):			Other:	N/A
Width of Bed: 96	n.			

Equipment Hauled

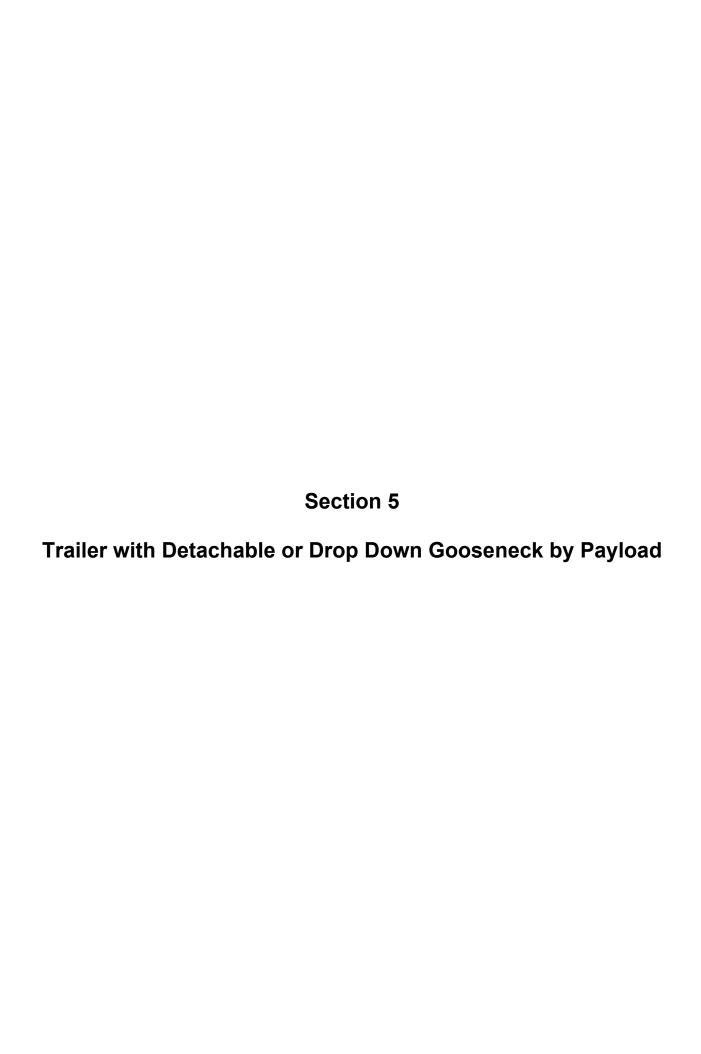
Dozer w/o Fire Plow	Dozer w/Fire Plow		Other Equipment
Manufacturer:	Dozer Make:	Cat	410 John Deere Backhoe
Model:	Dozer Model:	D-5H	
Weight:	Plow Make:	Cat	
	Plow Model:		
	Weight:	31,000 lbs.	Weight: 15,280 lbs.

Comments: Detachable gooseneck (front loading).

Trailer w/Manual Ramps

Departme	nt Name: _					
			Pho	oto		
Agency Informati	on:					
	Telephone: Contact Perso	.n.				
Make:	Trailer Specific	atio	ons	Towing V Make:	ehicle	
Model: Year:				Model: Year:		
	urface: Гуре:			real.		
Dim	ensions		Weigh	nt Ratings	Auxilia	ry Equipment
Hitch to Axle: Hitch to End of Bound to Bed (lower Width of Bed:	ed: paded):	in. in. in. in.	Payload: No. of Axles	lbs.	Winch: Headache Ra Other:	
			Equipme	nt Hauled		
Dozer w/o	Fire Plow			Fire Plow	Othe	r Equipment
Manufacturer: Model: Weight:		Do Plo Plo	zer Make: zer Model: ow Make: ow Model: eight:	lbs.	Weight:	
Commonto:		VVC	Jigirit.	103.	vvcigiti.	
Comments:						
						

REC Project No. 65



Trailer w/Detachable or Drop Down Gooseneck (Front Loading) Michigan Department of Natural Resources 30,000 (MI 1)





Agency Information: Michigan Department of Natural Resources

1955 I-75 BL Grayling, MI 49738

Telephone: (989) 348-6371, Ext. 7454 Contact Person: Jack or Joel Money

	Chassis	Bed	
Make:	Peterbilt	Make: Wis	consin
Model:	379	Model: 310	0-15 S
Year:	1995	Year: 198	5
Drive:		Bed Surface: Stee	el/Wood

Dimensions		Weigh	t Ratings	Empty Vehicle Weights
Hitch to Axle:	300 in.	GVWR:		EVW:
Hitch to End of Bed:	410 in.	FAWR:		Front Axle:
Wheelbase:		RAWR:		Rear Axle:
Ground to Bed:	40 in.	Payload:	30,000 lbs.	
Width of Bed:	96 in.			

Equipment Hauled

Dozer w/o Fire Plow	Dozer w/Fire Plow	Other Equipment
Manufacturer:	Dozer Make:	Skidder w/500 Gal. Water
Model:	Dozer Model:	
Weight:	Plow Make:	
	Plow Model:	
	Weight:	Weight: 26,000 lbs.

Comments:

Trailer w/Detachable or Drop Down Gooseneck (Front Loading) Maryland DNR Forest Service 70,000 (MD 1)

No photos provided.

Agency Information: Maryland DNR Forest Service

580 Taylor Avenue, E-1 Annapolis, MD 21401 Telephone: (410) 260-8503 Contact Person: Monte Mitchell

Trailer Specifications		Towi	ng Vehicle
Make:	Fruehauf	Make:	International
Model:	5 th Wheel, 035LJ2	Model:	8100
Year:	1985	Year:	1998
Bed Surface:	Steel/Wood		
Hitch Type:	5 th Wheel		

Dimensions		Weight Ratings		Auxiliary Equipment	
Hitch to Axle:	390 in.	Payload:	70,000 lbs.	Winch:	No
Hitch to End of Bed:	504 in.	No. of Axles:	2	Headache Rack:	Yes
Ground to Bed (loaded):	24 in.			Other:	N/A
Width of Bed:	96 in.				

Equipment Hauled

Dozer w/c	Fire Plow	Dozer w/Fire Plow	Other Equipment
Manufacturer:	John Deere	Dozer Make:	
Model:	650G LGP	Dozer Model:	
Weight:	25,000	Plow Make:	
		Plow Model:	
		Weight:	Weight:

Comments: This unit was originally purchased to transport larger equipment. The trailer is relatively long and difficult to maneuver in tight areas. The trailer also has very low ground clearance.

Trailer w/Detachable or Drop Down Gooseneck (Front Loading) Department Name:

				Pho	oto			
Agency I	nformation:							
								
		Telephone:						
		Contact Perso	on:					
		railer Specific	catio	ons		ing V	ehicle	
	Make: Model: Year: Bed Surfa Hitch Type				Make: Model: Year:			
	Dimens	ions		Weight Ratings		Auxilia	ry Equipment	
Hitch to Axle: in. Hitch to End of Bed: in. Ground to Bed (loaded): in. Width of Bed: in.		in. in.	Payload: No. of Axles	:	lbs.	Winch: Headache Ra Other:	ack:	
				Equipme	nt Haule	d		
	zer w/o Fir	e Plow			Fire Plow		Othe	r Equipment
Manufact Model: Weight:	urer:	lbs.	Do Plo Plo	ozer Make: ozer Model: ow Make: ow Model: eight:		lbs.	Weight:	
Commen	ts:							

Section 6

Fixed Bed Truck with Manual Ramps by Payload

Fixed Bed w/Manual Ramps New Jersey Forest Fire Service 13,400 (NJ 1)





Agency Information: New Jersey Forest Fire Service

501 East State, P.O. Box 404

Trenton, NJ 08625

Telephone: (609) 292-2977 Contact Person: Jim Petrini

	Chassis	В	ed
Make:	International	Make:	NJFFS
Model:	Cargo Star C01850B	Model:	
Year:	1980	Year:	
Drive:	4x2	Bed Surface:	Steel/Wood

Dimensions		Weigh	t Ratings	Empty Vehicle	Weights
Cab to Axle:	55 in.	GVWR:	24,000 lbs.	EVW:	N/A
Cab to End of Bed:	299 in.	FAWR:	N/A	Front Axle:	N/A
Wheelbase:	136 in.	RAWR:	N/A	Rear Axle:	N/A
Ground to Bed:	44 in.	Payload:	13,400 lbs.		
Width of Bed:	96 in.				

Equipment Hauled

Dozer w/o Fire Plow	Dozer w	/Fire Plow	Other Equipment
Manufacturer:	Dozer Make:	John Deere	
Model:	Dozer Model:	350C	
Weight:	Plow Make:	Fesco	
	Plow Model:	RM500H	
	Weight:	11,780 lbs.	Weight:

Comments: Rear axle moved forward approximately 1 foot. Truck had a 5th wheel which was removed as was 2 feet of rear framework. This allowed for the flat bed to be installed.

- Approach angle needs to be longer.
- Very satisfactory operation. Short wheelbase allows for great maneuverability on narrow streets and high traffic areas. Cab-over design allows for maximum visibility. Although unit appears to be top heavy, there have been no problems relating to steering and no complaints on handling curves and turns in roadway.

• We would use this same unit if building another, but the mainframe would have to be 1-2 ft. longer.

REC Project No. 65

Fixed Bed w/Manual Ramps Tennessee Department of Agriculture 17,000 (TN 1)





Agency Information: Tennessee Department of Agriculture

Forestry Division

P.O. Box 40627, Melrose Station

Nashville, TN 37204 Telephone: (615) 837-5425

Contact Person: John Kirksey, Fire Chief

	Chassis	В	ed
Make:	Sterling	Make:	Wilroe
Model:	L7500	Model:	
Year:	2000	Year:	2000
Drive:	4x2	Bed Surface:	Steel

Dimensions		Weight Ratings		Empty Vehicle Weights	
Cab to Axle:	137 in.	GVWR:	35,000 lbs.	EVW:	17,940 lbs.
Cab to End of Bed:	247 in.	FAWR:	12,000 lbs.	Front Axle:	
Wheelbase:	207 in.	RAWR:	23,000 lbs.	Rear Axle:	
Ground to Bed:	48 in.	Payload:			
Width of Bed:	98 in.				

Equipment Hauled

Dozer w/o Fire Plow	Dozer w	/Fire Plow	Other Equipment
Manufacturer:	Dozer Make:	John Deere	
Model:	Dozer Model:	350	
Weight:	Plow Make:	Fesco	
	Plow Model:	RM500	
	Weight:	12,440 lbs.	Weight:

Comments:

A few trucks have been retrofitted with hydraulic ramps. We plan to retrofit hydraulic ramps on several existing transports.

Most of the dozer/plow units are JD350 or JD400, which are hauled on this type of truck (single axle). Larger units (JD450 or JD550) are hauled on tandem axle transports.

REC Project No. 65

Fixed Bed w/Manual Ramps **New Jersey Forest Fire Service** 25,300 (NJ 1)





Agency Information: New Jersey Forest Fire Service 501 East State, P.O. Box 404

Trenton, NJ 08625

Telephone: (609) 292-2977 Contact Person: Jim Petrini

	Chassis		Bed
Make:	GMC	Make:	Warren
Model:	Brigadier	Model:	PFB-22
Year:	1985	Year:	2002
Drive:	6x4	Bed Surfac	e: Steel

Dimensions		Weigh	t Ratings	Empty Veh	icle Weights
Cab to Axle:	152 in.	GVWR:	44,860 lbs.	EVW:	19,480 lbs.
Cab to End of Bed:	271 in.	FAWR:	10,860 lbs.	Front Axle:	6,640 lbs.
Wheelbase:	220 in.	RAWR:	34,000 lbs.	Rear Axle:	12,840 lbs.
Ground to Bed:	51.5 in.	Payload:	25,340 lbs.		
Width of Bed:	96 in.				

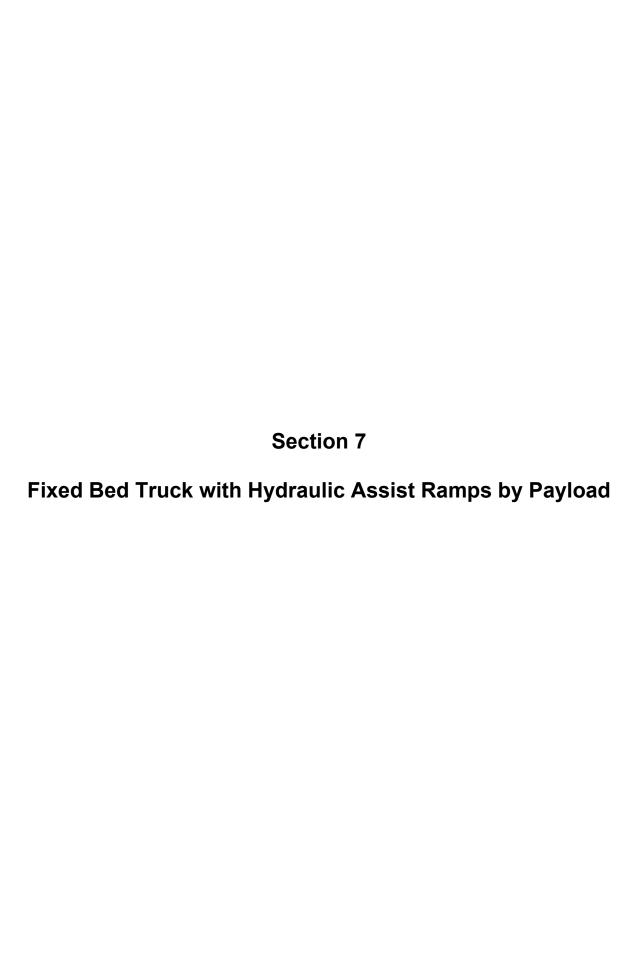
Equipment Hauled

Dozer w/o Fire Plow		Dozer w	/Fire Plow	Other Equipment
Manufacturer:	John Deere	Dozer Make:	John Deere	
Model:	450	Dozer Model:	350	
Weight:	17,300 lbs.	Plow Make:	Fesco	
		Plow Model:		
		Weight:	11,780 lbs.	Weight:

Comments:

Fixed Bed w/Manual Ramps

Departn	nent	Name:					-	
				Pho	oto			
Agency Inforn	nation:							
								· · · · · · · · · · · · · · · · · · ·
		Telephone: Contact Pers	on:					
		Chass	sis			Bed	l	
	Make: Model Year: Drive:				Make: Model: Year: Bed Surfa	ce:		
<u> </u>	Dimensi	ions		Weigh	nt Ratings		Empty V	ehicle Weights
Cab to Axle: Cab to End of Wheelbase: Ground to Bed Width of Bed:	d:		in. in. in. in. in.	GVWR: FAWR: RAWR: Payload:		lbs.	EVW: Front Axle: Rear Axle:	
				Equipme	nt Haule	d		
Dozerv	w/o Fire	Plow		Dozer w	Fire Plow		Othe	r Equipment
Manufacturer: Model: Weight:	:		Do Plo Plo	ozer Make: ozer Model: ow Make: ow Model: eight:		lbs.	Weight:	
Comments:		 		····				
								· · · · · · · · · · · · · · · · · · ·



Fixed Bed w/Hydraulic Ramps Ohio Division of Forestry 39,000 (OH 1)





Agency Information: Ohio Division of Forestry

1855 Fountain Sq. Ct., H-1 Columbus, OH 43224 Telephone: (614) 265-1088 Contact Person: Michael Bowden

	Chassis	Ве	ed
Make:	Freightliner	Make:	Prison Ind.
Model:	FL112	Model:	
Year:	2002	Year:	2002
Drive:	6x4	Bed Surface:	Steel/Wood

Dimensions	Weigh	t Ratings	Empty Vehicle Weights		
Cab to Axle:	156 in.	GVWR:	54,000 lbs.	EVW:	14,753 lbs.
Cab to End of Bed:	202 in.	FAWR:	14,000 lbs.	Front Axle:	
Wheelbase:	223 in.	RAWR:	40,000 lbs.	Rear Axle:	
Ground to Bed:	49.75 in.	Payload:	39,000 lbs.		
Width of Bed:	100 in.				

Equipment Hauled

Dozer w/o Fire Plow		Dozer w/Fire Plow	Other Equipment
Manufacturer:	John Deere	Dozer Make:	
Model:	450H	Dozer Model:	
Weight:	16,000 lbs.	Plow Make:	
		Plow Model:	
		Weight:	Weight:

Comments: The beds on these units are based on the beds developed by the Florida Division of Forestry. Some modifications were made to their design. These modifications included reduction in length since we don't use plows, change in hydraulics for ramps—designed by inmate at prison, and bed floor materials. We over specked the transports in hope of increasing the lifespan by a few years.

Fixed Bed w/Hydraulic Ramps Tennessee Department of Agriculture 33,500 (TN 1)

Agency Information: Tennessee Division of Forestry

440 Hogan Road

P.O. Box 40627, Melrose Station

Nashville, TN 37204 Telephone: (615)-837-5091 Contact Person: Jeffrey K. Piatt



	Chassis	Be	d
Make:	Sterling	Make:	Stringfellow
Model:	LT 9500	Model:	21009600P
Year:	2005	Year:	2005
Drive:		Bed Surface:	Metal

Dimensions	Weigh	nt Ratings	Empty Vehicle Weights		
Cab to Axle:	121 in.	GVWR:	58,000 lbs.	EVW:	24,200 lbs.
Cab to End of Bed:	268 in.	FAWR:	13,000 lbs.	Front Axle:	9,980 lbs.
Wheelbase:	207 in.	RAWR:	32,000 lbs.	Rear Axle:	14,240 lbs.
Ground to Bed:	48 in.	Payload:	33,500 lbs.		
Width of Bed:	101 in.	-			

Equipment Hauled

Dozer w/o Fire Plow	Dozer w	/Fire Plow	Other Equipment
Manufacturer:	Dozer Make:	Caterpillar	
Model:	Dozer Model:	D3GXL	
Weight:	Plow Make:	Fesco	
	Plow Model:	RM-800	
	Weight:	20,600 lbs.	Weight:

Dozer w/o Fire Plow	Dozer w	/Fire Plow	Other Equipment
Manufacturer:	Dozer Make:	Caterpillar	
Model:	Dozer Model:	D4GXL	
Weight:	Plow Make:	Fesco	
	Plow Model:	RM-900	
	Weight:	21,400 lbs.	Weight:

Dozer w/o Fire Plow	Dozer w	/Fire Plow	Other Equipment
Manufacturer:	Dozer Make:	Caterpillar	
Model:	Dozer Model:	D4GLGP	
Weight:	Plow Make:	Fesco	
	Plow Model:	RM-900	
	Weight:	22,400 lbs.	Weight:

Comments: A total of 112 Sterling transport trucks and 56-D3GXL, 43-D4GXL, and 13-D4GLGP Caterpillar dozers were purchased during FY 2005.

Fixed Bed w/Hydraulic Ramps

Departn	nent	Name:	,						
				Ph	oto				
Agency Inform	nation:								
		Telephone:							
		Contact Person	on: _						
	Make:	Chass	sis		Make:	Bed			
	Model Year: Drive:	:			Model: Year: Bed Surface	ce:			
	Dimens			Weig	ht Ratings		Empty V	ehicle Weights	
Cab to Axle: Cab to End of Wheelbase: Ground to Be Width of Bed:	f Bed:		in. in. in. in. in.	GVWR: FAWR: RAWR: Payload:		lbs. lbs. lbs. lbs.	EVW: Front Axle: Rear Axle:	•	lbs. lbs. lbs.
			E	quipme	nt Haule	d			
Dozer		e Plow	D		/Fire Plow		Othe	r Equipment	
Manufacturer Model: Weight:		lbs.	Doz Plov	er Make: er Model: v Make: v Model: ght:		lbs.	Weight:		
Comments:			•						
									_
					 				_
									_

Photograph Tips for Transport Units

- Avoid a cluttered background if possible. This includes buildings or other equipment that distracts from the equipment being photographed.
- Get as close as possible. Fill the frame with the subject equipment.
- Shadows can cover over detail. Avoid shadows by photographing in cloudy conditions. Light distribution will be more even.
- Digital photo files of 300 dpi resolution or greater are preferred.
- Photos (3x5 or larger), 35mm slides, or negatives, are also acceptable.
- Please include two photo angles if possible: Photo 1 Raised 3/4 rear view (See Figure 1 or Figure 3); Photo 2 - Side view (See Figure 2 or Figure 4).
- Photos will be published approximately the size and manner shown below.

For Trailer Transports

For Truck Bed Style Transports

