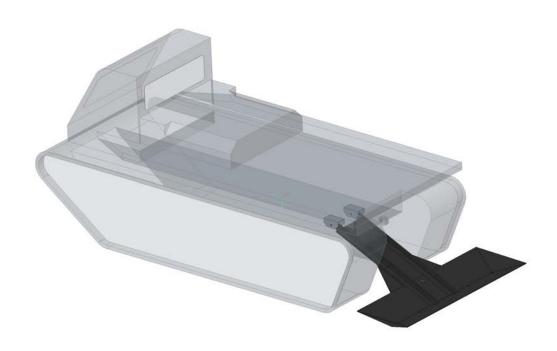
ROSCOMMON EQUIPMENT CENTER



NewsNote #20 October, 2015



Marsh Vehicle Wiper

National Association of State Foresters in Cooperation with Michigan's Forest Fire Experiment Station

REC NewsNote No. 20

Marsh Vehicle Wiper

Table of Contents

Disclaimer	2
Introduction	3
Design	4
Appendix A	5
Appendix B and Further Information	6
Appendix C construction drawings	7 -15

Roscommon Equipment Center c/o Forest Fire Experiment Station 1337 East Robinson Lake Road P.O. Box 68

Roscommon, Michigan 48653 Telephone: (989) 275-5211

Fax: (989) 275-8249

Email: info@RoscommonEquipmentCenter.org Web Site: www.RoscommonEquipmentCenter.org

Disclaimer

This report has been developed for the guidance of member States, Provinces, Federal Agencies and their cooperators. The National Association of State Foresters and the State of Michigan assume no responsibility for the interpretation or use of this information.

The use of trade, firm or corporation names is for the information and convenience of the user. Such use does not constitute an official evaluation, conclusion, recommendation, endorsement or approval of any product or service to the exclusion of others, which may be suitable.

Introduction

The Roscommon Equipment Center (REC) and MIDNR staff have once again worked together to develop a system to help make prescribed burn operations on stands of chemically treated vegetation safer for fire personnel. REC has developed a simple and low cost pull behind compaction device that effectively compacts this type of vegetation without the need for mowing or chopping.

Michigan is a state with a great variety of animal and plant species, both native and non-native. Some non-native species of vegetation are considered to be invasive. Topping the list of invasive plant species is phragmites. Phragmites tend to flourish around wet and marsh type areas. Stands of phragmite are usually very thick and typically can grow to a height of more than 15 feet. The Michigan Department of Natural Resources (MIDNR) Divisions have significant interest in developing reliable & safe equipment and strategies to control these plants due to their invasive nature. Prescribed burning is often the tool used to help control phragmites.

Marsh/wet lands where phragmite typically grow can be difficult terrain to operate heavy equipment in. The MIDNR recognized this and have begun using an amphibious machine called a MarshMaster to be able to traverse this type of terrain. MIDNR's use of this type of vehicle has shown great maneuverability in marsh areas. The MarshMaster vehicle is equipped with a 3-point hitch system on the rear of the vehicle that can be used to attach and control pull behind type implements.

Prescribed burns on vegetation growing in this type of arrangement can produce intense heat and large flame lengths. To make prescribed burns safer, MIDNR's usual burning method is to mow or chop treated phragmite stands down before the stand is ignited so that during the burn the heat intensity & flame lengths are more manageable. Rear mounted mowers used in this manner have shown operational difficulty in wet locations having more than few inches depth of standing water.

REC studied the operational issues associated with mowing stands of vegetation with particular vision in regards to wet and lowland areas. The study indicated a need for a pull behind type device that is controlled by the MarshMaster operator and powered through the hydraulic system already present on the MarshMaster. The amphibious abilities of the MarshMaster while coupled to a pull behind device also needed to be maintained.

The marsh vehicle wiper was created to satisfy this need.

Design

REC staff worked directly with MIDNR staff to fully understand tactical & logistical needs for this device. REC staff members participated and followed up on both phragmite treatment compaction and prescribed burns to validate the device and collect end user information regarding the usage of the wiper implement.

By design, the wiper device will directly attach to the MarshMaster (MM-2LX) platform utilizing the MarshMaster's 3 point hitch and hydraulic lift system. The hydraulic functions of the 3 point hitch include provision for power lift, load holding and a "float" function capability. The float function allows the wiper device to maintain contact with the ground while the MarshMaster is traversing rough terrain.

The wiper is constructed of mild steel and was painted after fabrication. Basic dimensions of the wiper unit are 96" wide and extends approximately 48" behind the vehicle when mounted. The perimeter of the wiper device is angled/tapered to help it "float" on the ground while in use. This ability to float over the ground is especially important when the vehicle is reversing direction or turning.

When mounted on the MarshMaster vehicle and while the hydraulic controls are set in the float position, the entire 714 Lb. weight of the wiper is concentrated to the contact edge at the bottom of the pan. This proved effective in compaction of phragmite growing both on dry land and in standing water. See photo in Appendix B.

The complete assembly part # is: 40-0001. Purchased parts are identified within the title block of the assembly. Manufactured parts contained in the assembly include:

00-2141 Plate, Upper 00-2139 Plate, Bottom Front Half 00-2146 Plate, Bottom Rear Half 00-2142 Plate, Stiffener 00-2143 Rib, Outer 00-2144 Rib, Inner 00-2145 Tie-Bar 00-2140 Plate, End

Appendix A Photograph of the wiper mounted to the MarshMaster vehicle.

Appendix B shows the MarshMaster and wiper being used in the field.

Appendix C Construction Drawings

Appendix A

Wiper attached to MarshMaster vehicle



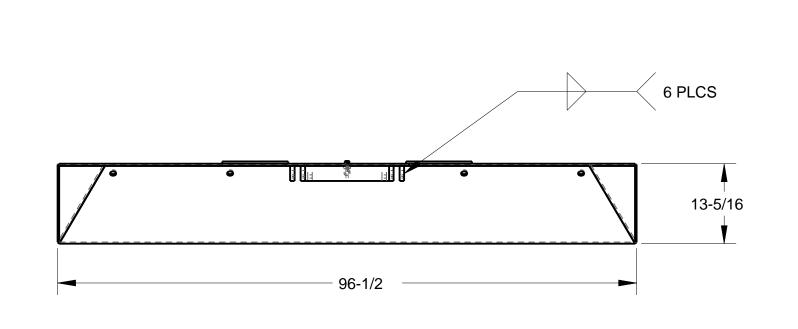
Appendix B

Field Test: Nayanquing Point State Wildlife Area Kawkawlin, Michigan May 27th, 2015

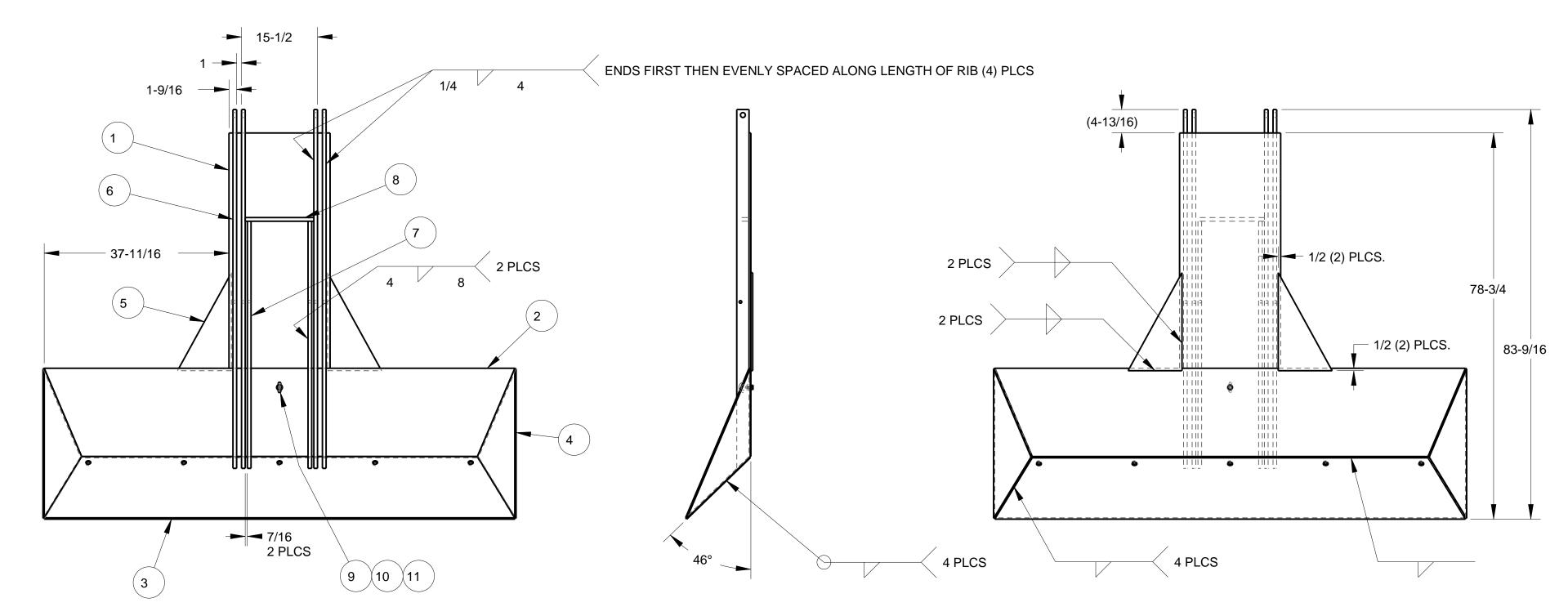


Further Information

For more info on Phragmites visit the Michigan DNR, Wildlife& Habitat, Invasive Species website at "http://www.michigan.gov/dnr/0,4570,7-153-10370_59996---,00.html"



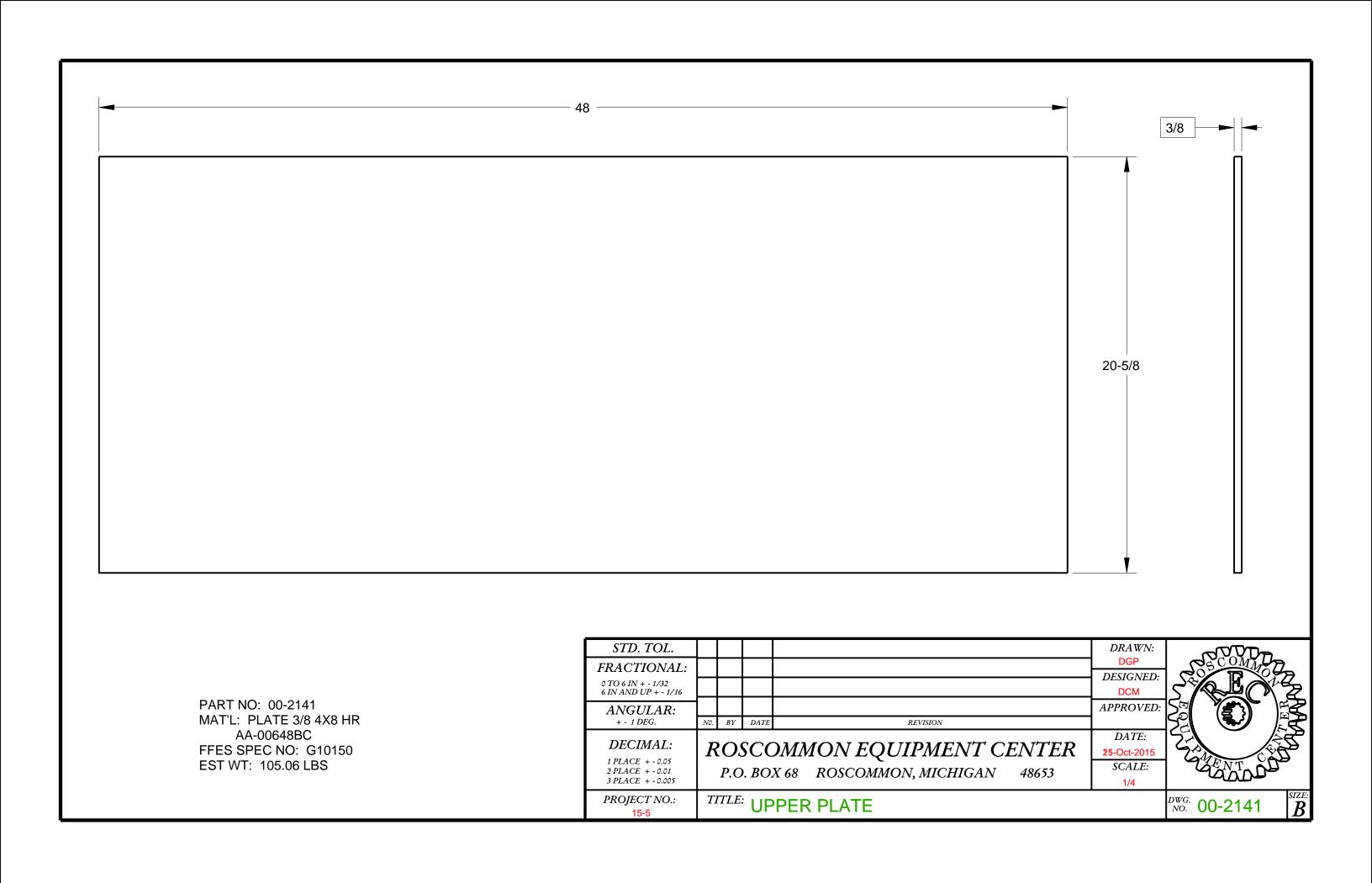
ITEM	PART NO.	DWG	DESCRIPTION	QTY
1	00-2141	В	UPPER PLATE	1
2	00-2139	В	BOTTOM-HALF FRONT	1
3	00-2146	В	BOTTOM HALF REAR	1
4	00-2140	В	END PLATE	2
5	00-2142	В	STIFFENER PLATE	2
6	00-2143	В	OUTER RIB	4
7	00-2144	В	INNER RIB	2
8	00-2145	В	TIE BAR	1
9	33-0181		CAST STEEL EYE BOLT, MCMASTER #3112T34	1
10	TS-08GG10		SCREW, HEX HEAD CAP 1/2-13UN X 1 1/4 GR 5 PLTD	1
11	WS08-BC		WASHER, LOCK 1/2, SPRING TYPE, REG PLTD	1

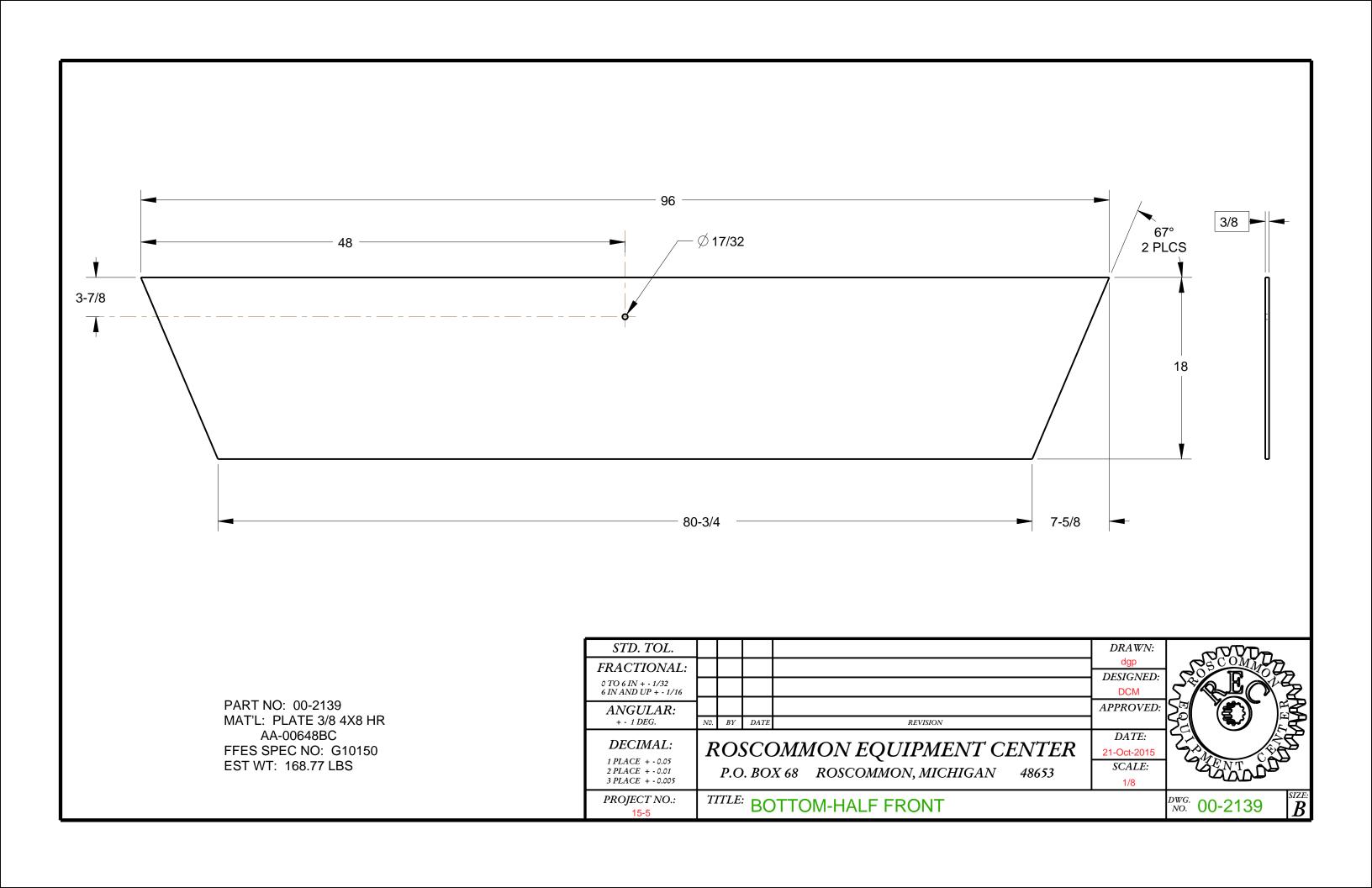


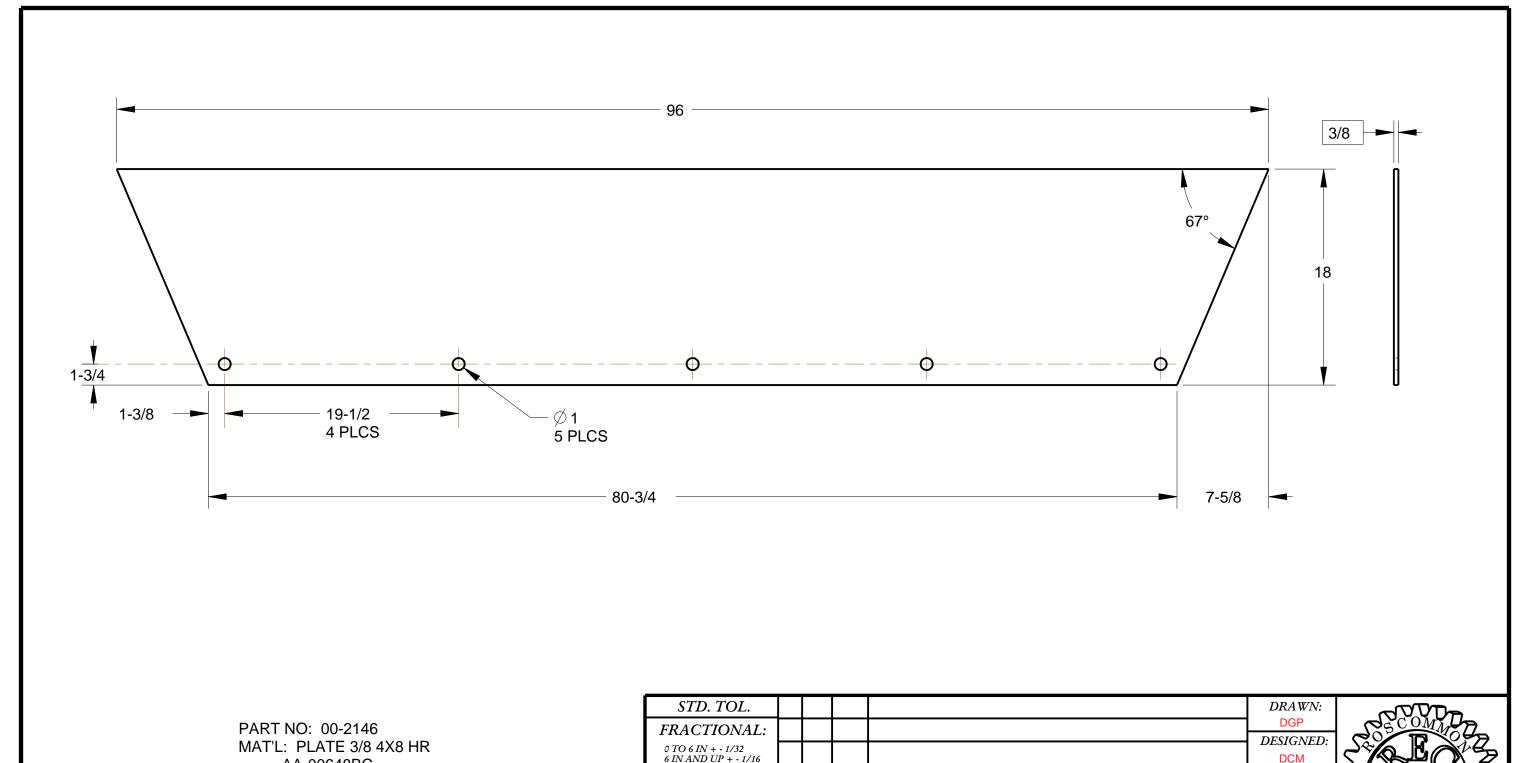
LIFTING RING: MCMASTER CARR ITEM NUMBER: 3112T34

	STD. TOL.					DRAWN:	
	FRACTIONAL:					DGP	CS COMM
	0 TO 6 IN + - 1/32 6 IN AND UP + - 1/16					DESIGNED: DCM	
	ANGULAR:					APPROVED:	SE
	+ - 1 DEG.	N0.	BY	DATE	REVISION		
	DECIMAL: 1 PLACE + - 0.05 2 PLACE + - 0.01 3 PLACE + - 0.005	R	203	SCC	DMMON EQUIPMENT CENTER	<i>DATE</i> : 21-Oct-2015	25
			P.O). <i>BO</i> 2	X 68 ROSCOMMON, MICHIGAN 48653	<i>SCALE</i> : 1/16	ZENTOL
	PROJECT NO.:	T	ITLE.	MA	RSHMASTER WIPER W/C		NO. 40-0001

PART NO: 40-0001 EST WT: 714.02 LBS

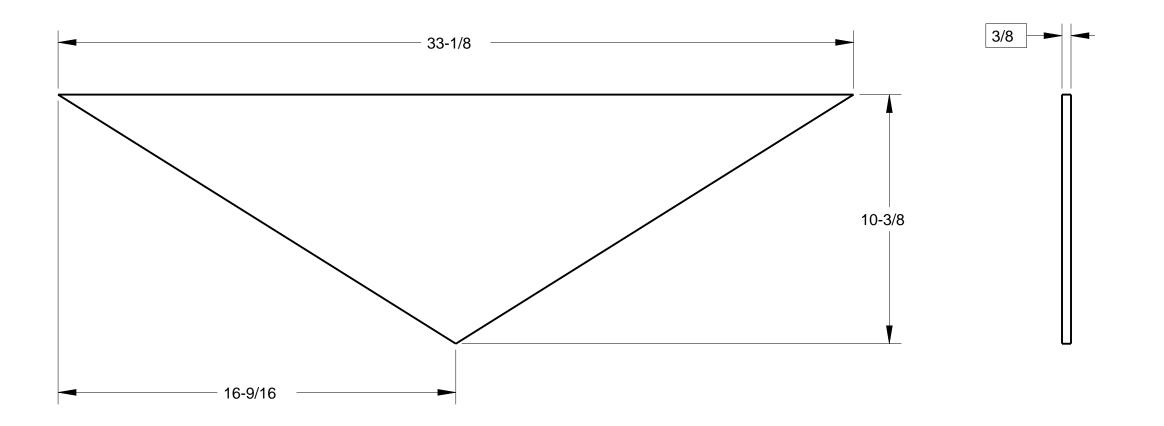






PART NO: 00-2146 MAT'L: PLATE 3/8 4X8 HR AA-00648BC FFES SPEC NO: G10150 EST WT: 168.37 LBS

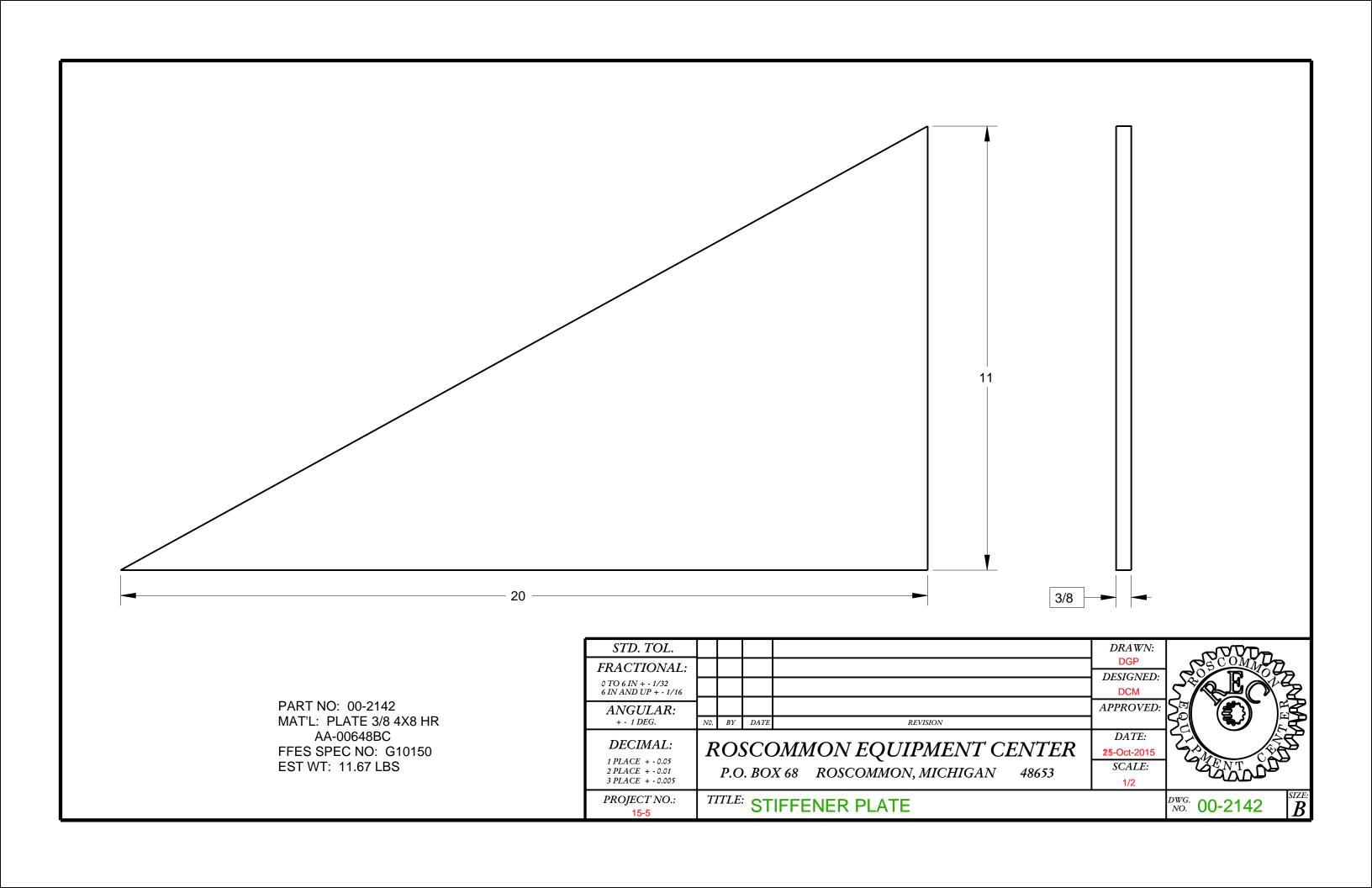
STD. TOL.					DRAWN:	CLOCOD.
FRACTIONAL:					DGP DESIGNED:	COMMOD I
0 TO 6 IN + - 1/32 6 IN AND UP + - 1/16					DCM	5
ANGULAR:					APPROVED:	
+ - 1 DEG.	N0.	BY	DATE	REVISION		
DECIMAL:	\mid_{R}	209	SCC	MMON EQUIPMENT CENTER	<i>DATE</i> : 21-Oct-2015	3
1 PLACE + - 0.05 2 PLACE + - 0.01 3 PLACE + - 0.005	l). BO2		SCALE: 1/8	
PROJECT NO.:	TI	TLE	ВО	TTOM HALF REAR		DWG. NO. 00-2146

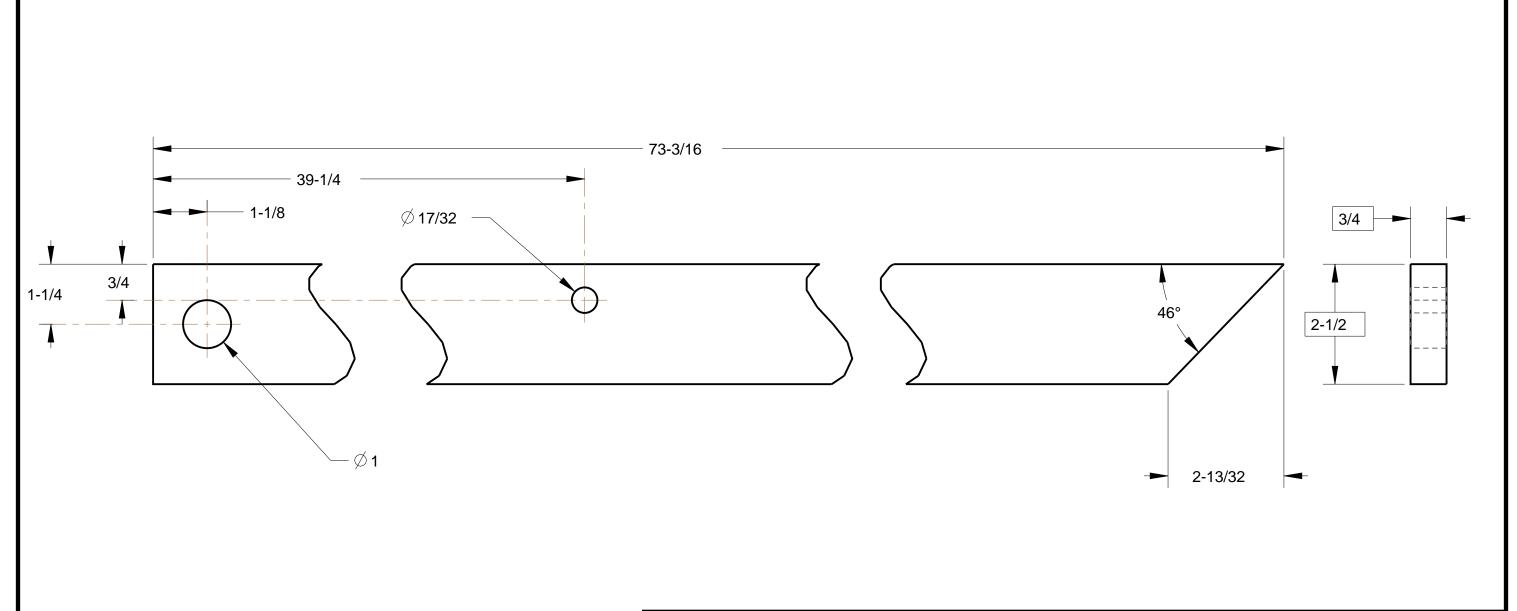


PART NO: 00-2140 MAT'L: PLATE 3/8 4X8 HR AA-00648BC

FFES SPEC NO: G10150 EST WT: 18.26 LBS

STD. TOL.					DRAWN:	2001P
FRACTIONAL:					DGP	SOS COMMOD
0 TO 6 IN + - 1/32 6 IN AND UP + - 1/16					DESIGNED: DCM	5 2 2
ANGULAR:					APPROVED:	
+ - 1 DEG.	N0.	BY	DATE	REVISION		
DECIMAL: 1 PLACE + - 0.05 2 PLACE + - 0.01 3 PLACE + - 0.005	l			OMMON EQUIPMENT CENTER X 68 ROSCOMMON, MICHIGAN 48653	DATE: 25-Oct-2015 SCALE: 1/4	ZZ
PROJECT NO.:	TI	ITLE	EN	ID PLATE	<u> </u>	NO. 00-2140 SIZE:





PART NO: 00-2143

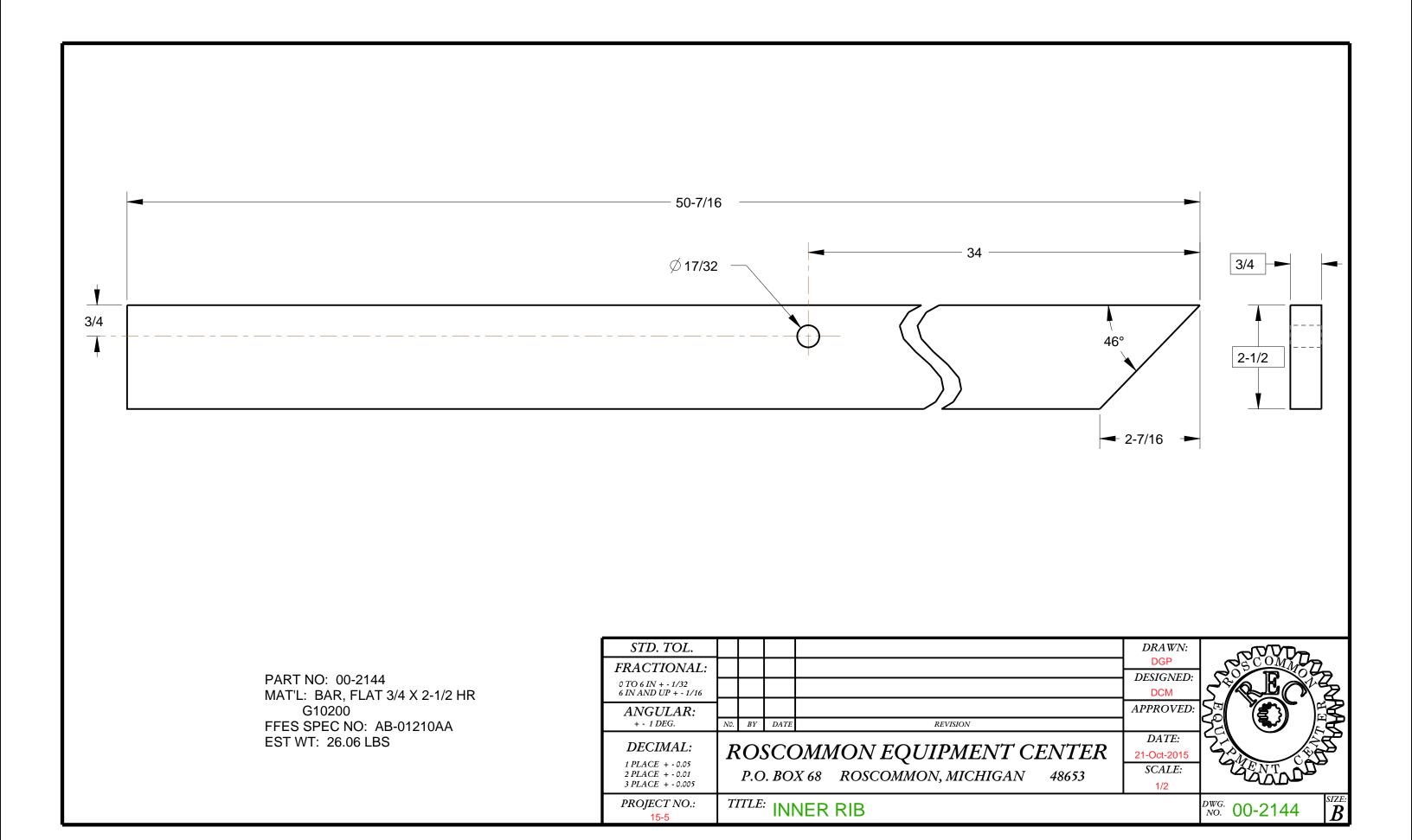
MAT'L: BAR, FLAT 3/4 X 2-1/2 HR

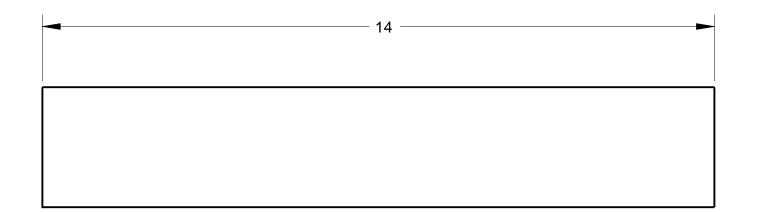
G10200

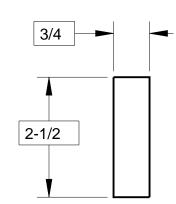
FFES SPEC NO: AB-01210AA

EST WT: 37.99 LBS

STD. TOL.					DRAWN:	
FRACTIONAL:					DGP	SOS COMMOD
0 TO 6 IN + - 1/32 6 IN AND UP + - 1/16					DESIGNED:	
ANGULAR:					APPROVED:	
+ - 1 DEG.	N0.	BY	DATE	REVISION		
DECIMAL:	$\mid n \mid$	\sim		MMON EOLIDMENT CENTED	DATE:	
1 PLACE + - 0.05	K	.O.		OMMON EQUIPMENT CENTER	25-Oct-2015	To be continued to the
2 PLACE + - 0.01 3 PLACE + - 0.005		P.C). <i>BO</i> .	X 68 ROSCOMMON, MICHIGAN 48653	SCALE: 1/2	المرياتي المراجع
PROJECT NO.:	TI	TLE	OL	JTER RIB		$_{NO.}^{DWG.}$ 00-2143 $\stackrel{SIZE:}{B}$







PART NO: 00-2145 MAT'L: BAR, FLAT 3/4 X 2-1/2 HR G10200 FFES SPEC NO: AB-01210AA EST WT: 7.43 LBS

	STD. TOL.					DRAWN:	
	FRACTIONAL:				-	DGP	Second I
	0 TO 6 IN + - 1/32 6 IN AND UP + - 1/16					DESIGNED:	3
Ì	ANGULAR:					APPROVED:	
ı	+ - 1 DEG.	<i>N</i> 0.	BY	DATE	REVISION		
	DECIMAL: 1 PLACE + - 0.05	F			DMMON EQUIPMENT CENTER	DATE: 25-Oct-2015 SCALE:	Z ENT
	2 PLACE + - 0.01 3 PLACE + - 0.005		P.C). <i>BO</i> .	X 68 ROSCOMMON, MICHIGAN 48653	1/2	المينياتي المينياتي المينياتي المينياتينياتياتياتياتياتياتياتياتياتياتياتياتياتي
	<i>PROJECT NO.:</i> 15-5	T	ITLE	TIE	BAR		$_{NO.}^{DWG.}$ 00-2145 $\stackrel{SIZE:}{B}$

For further information regarding this or any other REC product or project, please contact the REC Program Administrator at:

Roscommon Equipment Center c/o Forest Fire Experiment Station 1337 East Robinson Lake Road P.O. Box 68 Roscommon, Michigan 48653 Telephone: (989) 275-5211

Fax: (989) 275-8249

Email: info@RoscommonEquipmentCenter.org
Web Site: www.RoscommonEquipmentCenter.org